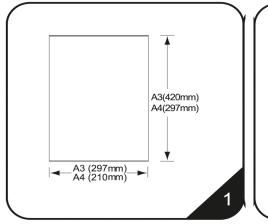
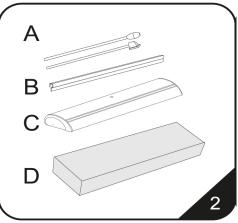
Roll banner Mini

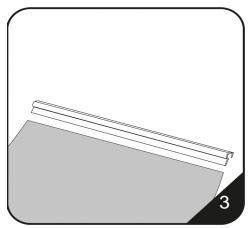
Instructions



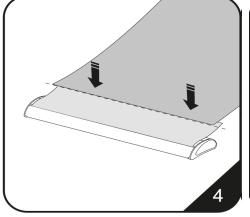
The overall width of stand is A3 (A4) (width) x A3 (A4)(height).



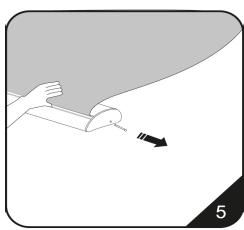
The case should contain:A. vertical poleB. upper bannerC. a base unitD. colored carton box



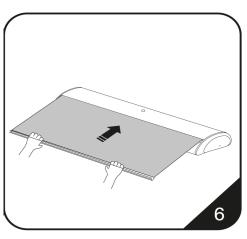
Stick the graphic to the upper beam.



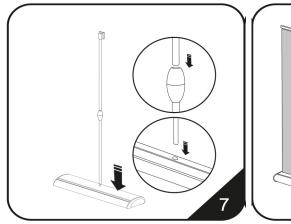
Peel off the adhesive paper along the edge of the base's leader roll and attach the bottom of the banner. Make sure the banner is straight.



Hold the graphic and remove the pin aside.



Hold the graphic and allow it to recoil into the base unit.



Join the poles and insert into the hole on the base.



Lift the graphic and make it fixed onto top of the pole.